

Part of Pump Solutions Group



Ô

11

Where Innovation Flows



www.maag.com



# A Safer, Greener, More Cost-Effective Pumping Solution

Maag, part of Dover Corporation's Pump Solutions Group (PSG<sup>®</sup>), is a leading global provider of innovative, high-quality industrial twin-screw, triple-screw and multi-phase pumps for the safe and efficient transfer of liquids.

Maag is proud to offer the S Series. This durable screw pump line is perfectly suited to applications with the Process, Energy, Transport and Marine markets. Maag S Series pumps offer a wide range of highly customizable pumps and systems for the world's most demanding applications.

Our world-class distributor network ensures that you will have access to the pump you need when you need it. We are devoted to your business's success servicing your needs with world-class products, delivery and best of class expertise. Put us to the test today and contact your local distributor at www.maag.com

# S Series Pumps are Ideally Suited For...

- Chemicals
- Adhesives
  - Food and beverage
- Soap
  - Petrochemicals
- Polymers
- AsphaltDiesel

Crude oil

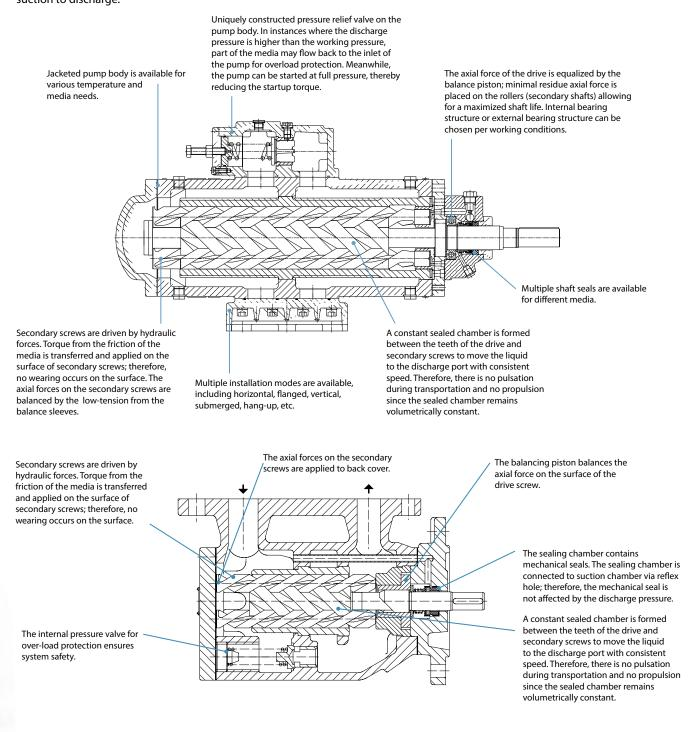
- Lube oil
- Lube oli
   Kerosene
- - Oilfields

- Residuals
- Bulk transfer
- Loading/unloading
- Terminals
- Shipping



### How it Works

The S Series Triple-Screw Pump manufactured by MAAG is a type of positive displacement rotatory pump for handling clear, lubricating liquid without solid content. The internal structure of the Triple-Screw Pump includes a male drive spindle, two female secondary spindles and the case that holds the three screws. The sealed chamber moving at a uniform speed is formed between the case and the three rotating screws along the axial direction. During the male drive screw rotation, liquid moves in the sealed chamber along the axial direction continuously and smoothly from suction to discharge.



# MARKETS SERVED

### PROCESS

Maag's attention to detail, quality assurance procedures, and expertise in the chemical process market, ensures your success. Our application experts can assist in your toughest applications to ensure maximum efficiency and Mean Time Between Repair (MTBR).

#### **Typical Applications Handled:**

- Chemical
- Petrochemicals
- Adhesives Food and beverage
- Polymers

### **ENERGY**

Maag's knowledge and proven success in the power generation, oil & gas industries have instilled confidence in users worldwide. Consult our experts at Maag today, to ensure your success in the energy market.

#### **Typical Applications Handled:**

Crude oil

Oil field

- AsphaltKerosene
- Residuals
- Electric generation

### TRANSPORT

Whether it's tankers, railcars, or terminals, Maag's solutions offer top-notch reliability in the transport industry. Keep your products moving with one of our application engineer's today.

### Typical Applications Handled:

- Bulk transfer
- Loading / unloading
- TerminalsShipping

Lube oil

### MARINE

Maag is here with proven success, to support the marine and shipbuilding industries. With a wide range of compatibility, the safe, swift and reliable transfer of marine fluids is a core function of Maag pumps.

### **Typical Applications Handled:**

- Shipbuilding
- Diesel







### **MODEL SELECTION**

### A. User-Provided Parameters

- Working temperature of the media, T
- Viscosity at working temperature, v
- Suction pressure (or vacuum), P1
- Discharge pressure, P2
- Working flow, Q
- Installation mode
- Any other supporting requirements

#### **B. Notes for Model Selection**

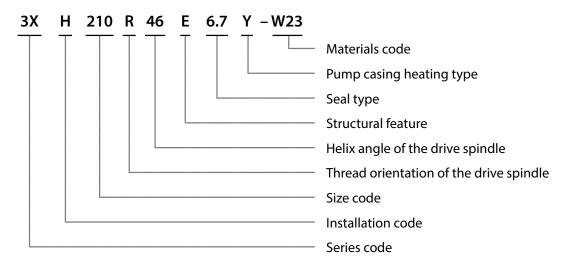
- Select proper structure based on the features of the media being pumped.
- Select proper speed based on the viscosity of the media. If media viscosity is > 760 mm<sup>2</sup>/s, please contact company for assistance.
- Select the model based on the flow and pressure from the Series Triple-Screw Pump performance data sheet.
- Check and identify the NPSHr value from the cavitation redundancy sheet based on the pump specification, speed and viscosity. It should be ensured that the NPSHr < NPSHa (cavitation redundancy of the inlet piping). Otherwise, a pump with one size larger or lower speed should be selected.
- After selecting the pump specification, identify the shaft power (N·m) from the performance chart. When selecting mating motors, N·m >= K x N.
- Please refer to the table below for the value of K.

N (kW)	N <= 5	5 < N <= 10	10 < N <= 50	N > 50
К	1.25	1.2	1.15	1.1

NOTE: The data in the table are subject to revision without prior notice.

### **Triple Screw** Pumps

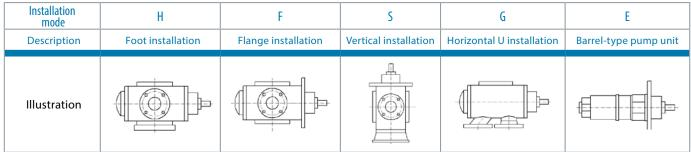
	Сара	acity	Diff. Pressure		Viscosity	Max. Temp.	
Series	L/min	gpm	pm bar		mm²/s (cSt)	°C	°F
3N	10-5,300	2.6-1,400	up to 40	up to 580	3-5,000	280	536
3M	10-2,200	2.6-581	up to 100	up to 1450	3-5,000	280	536
3PF	2-130	0.5-34	up to 40	up to 580	3-750	150	302



### Performance Data

Series	Key Features	Flow Rate L/min (gpm)	Max. Discharge Pressure Bar (psig)	Viscosity (mm²/s)	Operating Temperature °C (°F)
3М	High pressure, single suction, axial hydraulic balance	10 – 2,200 (2.6 – 581)	100 (1450)	3-5,000	≤ 280 (536)
3N	Low pressure, single suction, axial hydraulic balance	10 – 5,300 (2.6 – 1,400)	40 (580)	3-5,000	≤ 280 (536)

### Installation Mode



\*Flanged connections can be provided upon request; applicable for small pumps only.

### Specification and Helix Angle

The pump specification code is determined based on a pump running at 1,450 r/min, with helix angle of 46 degrees. There are 14 specification codes for 3N pumps in total.

Specification Code	40	80	120	210	280	440	660	940	1300	1700	2200	2900	3600	5300
	38	36	42	40	43	40	40	42	38	42	42	40	46	46
	46	42	46	46	46	46	44	46	42	46	46	46		
Helix Angle (degrees)	54	46	54	54	54	52	46	50	46					
(degrees)		54				54	51	54	54					
							54							

Maag reserves the right to change the data in the table without prior notice.

### Drive Screw Orientation

View from the drive end: R stands for clockwise; L stands for counter clockwise.

## Structural Feature

Code	Structure	Applications
U	Internal bearing, multiple seal types	Media with good lubricity, working temperature below 150°C (302°F)
к	External bearing, packing seal	Media with poor lubricity, high viscosity, working temperature below ≤280°C (536°F)
E	External bearing, mechanical seal, with greasing port on bearing	Media with poor lubricity, working temperature 80-150°C (176 - 302°F)
D	External bearing, mechanical seal, without greasing port on bearing	Media with poor lubricity, working temperature below 80 °C (176°F)

## Seal Type

Seal Type Pump Body Heating Type				
Code	Description	Application	Code	Structure
2	Packing seal Double oil seal	U and K structures U structure	[blank]	Standard pump body for handling lubricating liquid with good fluidity
4	Triple oil seal	U structure	Y	Welded pump casing with heating jacket, using steam or other hot fluid as heating media
6.7	Mechanical seal	E, D and U structure		
12.1	Mechanical seal	U, D and E structure	E	Electrical heating

## Materials

	Colo		Casing			Liner	
	Code	GB	DIN	ANSI	GB	DIN	ANSI
	W3	QT400-18	GGG-40	60-40-18 F32800	ZL109	-	A03360/A03361
	W12	20G	НІІ	1018	ZL109	-	A03360/A03361
3M	W13	20G	HII	1018	ZQSn5-5-5	G-CUSN5ZNPB 2.1096.01	C83600
	W23	QT400-18	GGG-40	60-40-18 F32800	ZQSn5-5-5	G-CUSN5ZNPB 2.1096.01	C83600
	W1	HT250	GG 25	Class 35B	QT450-10	GGG-45	65-45-12
	W2	HT250	GG 25	Class 35B	ZL109	-	A03360/A03361
	W3	QT400-18	GGG-40	60-40-18 F32800	ZL109		A03360/A03361
3N	W5	QT400-18	GGG-40	60-40-18 F32800	QT450-10	GGG-45	65-45-12
	W21	HT250	GG 25	Class 35B	ZQSn5-5-5	G-CUSN5ZNPB 2.1096.01	C83600
	W23	QT400-18	GGG-40	60-40-18 F32800	ZQSn5-5-5	G-CUSN5ZNPB 2.1096.01	C83600

### **APPLICATIONS**

- Petrochemical industry: handling various light, heavy fuel oils, lubricating oils and waste oils
- Machinery industry: transporting lubricating oils; cooling recycling pump and hydraulic pump
- Ship building industry: for transporting, boosting, fuel jetting and marine hydraulic pumps
- Chemical industry: handling oil paints, greases, wax, glue, resin and other emulsions
- Storage industry: loading and unloading and transfer pump in tank farms; loading and unloading pump at dock
- Power industry: oil pump, lubricating oil pump for hydraulic power stations; ignition oil pump for furnace at fire power plants
- Steel industry: oil station for hot rolling, cold rolling, plat production lines; lubricating oil pump for hydraulic station
- · Paper industry: lubricating oil pump for paper maker

### FEATURES AND BENEFITS

- Low pressure fluctuation, stable flow
- Strong self-priming capability, reverse rotation, high efficiency
- · Low noise and vibration
- · Compact construction and size for ease of install and maintenance

### **TECHNICAL DATA**

- Pump casing: Cast iron/ductile iron/cast steel/cast stainless steel
- Shaft: Alloy steel/ stainless steel
- Screws: Ductile iron/alloy steel/stainless steel
- Stuffing box: Grey cast iron
- Casings constructions to select:
  - Side inlet, Side outlet

### **CERTIFICATIONS & ASSOCIATIONS**









3PF 20 R 38 G 10 F -W2	
	— Material code
	— With filter
	— Seal type
	Code for bearings G = sliding bearing U = antifriction bearing
	<ul> <li>Helix angle of the drive spindle</li> </ul>
	Thread orientation of R=right-hand L=left-hand
	- Size code - The theoretical flow rate at 1450 rpm with rising angle of 46 degree
	— Series code

# Materials

	Colo		Casing			Liner	
	Code	GB	DIN	ANSI	GB	DIN	ANSI
	W1	HT250	GG 25	Class 35B	QT450-10	GGG-45 0.7045	65-45-12
	W2	HT250	GG 25	Class 35B	ZL109	-	A03360/A03361
	W3	QT400-18	GGG-40	60-40-18 F32800	ZL109		A03360/A03361
3PF	W5	QT400-18	GGG-40	60-40-18 F32800	QT450-10	GGG-45 0.7045	65-45-12
	W21	HT250	GG 25	Class 35B	ZQSn5-5-5	G-CUSN5ZNPB 2.1096.01	C83600
	W23	QT400-18	GGG-40	60-40-18 F32800	ZQSn5-5-5	G-CuSn5ZnPb 2.1096.01	C83600

### **APPLICATIONS**

- Transportation and boost pump in fuel system, fuel pump for fuel furnace
- Transportation and dispensing pump in oil delivery system
- Lubricating oil pump in industrial applications
- Hydraulic pump in hydraulic transmitting system

### FEATURES AND BENEFITS

- · Low pressure fluctuation, stable flow
- · Strong self-priming capability, reverse rotation, high efficiency
- Low noise and vibration
- Compact construction and size for ease of install and maintenance

### **TECHNICAL DATA**

- Pump casing: Cast iron/ductile iron/cast steel/cast stainless steel
- Shaft: Alloy steel/ stainless steel
- Screws: Ductile iron/alloy steel/stainless steel
- Casings constructions to select:
  - Top inlet
  - Top outlet

### **CERTIFICATIONS & ASSOCIATIONS**





ut prior notice. This is a

nt. 08-2014

# Where Innovation Flows

PSG reserves the right to modify the inf



Aspstrasse 12 8154 Oberglatt Switzerland O: +41 44 278 82 00 F: +41 44 278 82 01 www.maag.com

Printed in the U.S.A. Copyright ©2014 Pump Solutions Group (PSG), A Dover Company

Authorized PSG® Partner:

MAAG-14100-C-01EMEA