**Series:** 

Discharge Bore:

50·80(100)mm

**Motor Output / Pole:** 

0.75 - 5.5kW / 2-pole

## KTV



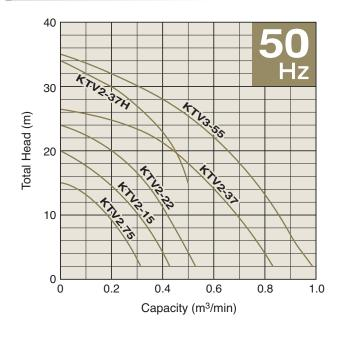
The KTV-series is a submersible three-phase portable drainage pump. The pump body is made of die-casted aluminium alloy, which is extremely advantageous in terms of portability. The sleeves that protect the pump casing, oil casing and water passages are made of synthetic rubber as a consideration against wear. The top discharge, side flow design assures efficient motor cooling even when it operates with its motor exposed to air. The slim design allows the pump to be placed in a confined space.

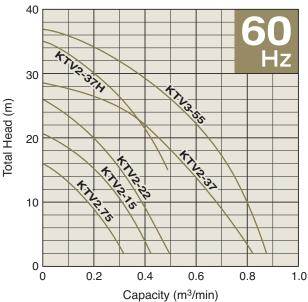
## **Selection Table**

Model	Discharge Bore	Motor Output	Phase	Starting Method	Pole	Dry Weight
	mm	kW				kg
KTV2.75	50	0.75	3-phase	Direct on Line	2	12.5
KTV2-15	50(80)	1.5	3-phase	Direct on Line	2	21
KTV2-22	50(80)	2.2	3-phase	Direct on Line	2	23
KTV2-37H	50	3.7	3-phase	Direct on Line	2	36
KTV2-37	80(100)	3.7	3-phase	Direct on Line	2	36
KTV3-55	80(100)	5.5	3-phase	Direct on Line	2	47

• Discharge bore in parentheses available on special request.

## **Performance Curves**





Model

KTV2.75

**KTV-series** 

0.75kW, 3-phase

## Type of Pump

Submersible drainage pump for construction and foundation works, floodwater drainage, etc.

# Die-casted Aluminium Alloy Body & Wear-resistant Synthetic Rubber

Provide a great advantage in terms of portability. The pump body is made of die-casted aluminium alloy. The sleeves that protect the pump casing, oil casing and water passages are made of synthetic rubber, thus eliminating worries about durability and wear.

## Type of Fluid

Stormwater, groundwater, wash water, and sand-carrying water

Temperature: 0 to 40°C

#### **Discharge Bore & Connection**

50mm, Hose Coupling

#### **Motor Output**

0.75kW

## **Power Supply**

Three-phase

## **Starting Method**

Direct on Line

#### Motor

Continuous-duty rated, dry-type induction motor

Insulation Class: E

Degree of Protection: IP68

No. of Poles & Speed (Synchronous Speed)

2-pole, 3000/3600min-1 (50/60Hz)

Power Supply Voltages & Rated Currents

50Hz 60Hz 380V - 2.0A 220V - 3.6A 400V - 2.2A 380V - 1.9A 415V - 2.2A 440V - 1.7A

## **Power Cable**

Sheath: PVC

Standard Length: 5m 200 to 600V supply:

1 x 4 x 1.25mm<sup>2</sup>, O.D. 11.1mm

## Dry Weight (excluding cable)

12.5kg

#### **Impeller**

Vortex impeller deigned for "high-gap structure", made of urethane rubber

Solids Passage  $50Hz - \phi 8.5mm$   $60Hz - \phi 8.5mm$ 

## Cable Entry with Anti-Wicking Block

Watertight cable entry with strain-relief device. The antiwicking block prevents water incursion due to capillary action should the power cable be damaged or the end submerged.

#### **Bearing**

Permanently lubricated, deep-groove, double-shielded C3 ball bearings

#### Shaft

420 stainless steel

#### Shaft Seal (Mechanical Seal)

Furnished with a double-face mechanical seal located in oil chamber. Both upper and lower seal faces always run in a clean environment.

Upper Seal Face: Ceramic + Carbon Lower Seal Face: SiC + Ceramic

#### V-Rina

Used as a "Dust Seal", it protects the mechanical seal from abrasive particles.

#### **OIL LIFTER**

Equipped in oil chamber. It forcibly supplies lubricating oil to the mechanical seal and continues to supply the oil to the upper seal faces even if lubricant falls below the rated volume.

Type of Lubricating Oil & Volume Turbine Oil (ISO VG32), 150ml

## **Motor Protection Device**

A circle thermal protector built in the motor housing. Directly cuts the motor circuit if excessive heat builds up or an overcurrent condition occurs in the motor.

## Optional Accessory

Model

## KTV2-15

**KTV-series** 

1.5kW, 3-phase

## Type of Pump

Submersible drainage pump for construction and foundation works, floodwater drainage, etc.

# Die-casted Aluminium Alloy Body & Wear-resistant Synthetic Rubber

Provide a great advantage in terms of portability. The pump body is made of die-casted aluminium alloy. The sleeves that protect the pump casing, oil casing and water passages are made of synthetic rubber, thus eliminating worries about durability and wear.

## Type of Fluid

Stormwater, groundwater, wash water, and sand-carrying water

Temperature: 0 to 40°C

#### **Discharge Bore & Connection**

50mm, Hose Coupling

(80mm discharge bore available on special request)

## **Motor Output**

1.5kW

## **Power Supply**

Three-phase

#### **Starting Method**

Direct on Line

#### Motor

Continuous-duty rated, dry-type induction motor

Insulation Class: E

Degree of Protection: IP68

No. of Poles & Speed (Synchronous Speed)

2-pole, 3000/3600min<sup>-1</sup> (50/60Hz)

Power Supply Voltages & Rated Currents

50Hz 60Hz 380V - 3.4A 220V - 5.6A 400V - 3.3A 380V - 3.3A 415V - 3.2A 440V - 2.8A

#### **Power Cable**

Sheath: PVC

Standard Length: 8m 200 to 600V supply:

1 x 4 x 1.25mm<sup>2</sup>, O.D. 11.1mm

#### Dry Weight (excluding cable)

21kg

#### Impeller

Vortex impeller deigned for "high-gap structure", made of ductile cast iron

Solids Passage  $50Hz - \phi 8.5mm$   $60Hz - \phi 8.5mm$ 

#### **Protection Plate**

Made of 304 stainless steel, protect the oil casing made of aluminium alloy die casting from abrasive particles.

## **Cable Entry with Anti-Wicking Block**

Watertight cable entry with strain-relief device. The antiwicking block prevents water incursion due to capillary action should the power cable be damaged or the end submerged.

#### Bearing

Permanently lubricated, deep-groove, double-shielded C3 ball bearings

#### Shaft

403 stainless steel

#### Shaft Seal (Mechanical Seal)

Furnished with a double-face mechanical seal located in oil chamber. Both upper and lower seal faces always run in a clean environment.

Upper Seal Face: SiC + SiC Lower Seal Face: SiC + SiC

#### V-Ring

Used as a "Dust Seal", it protects the mechanical seal from abrasive particles.

#### **OIL LIFTER**

Equipped in oil chamber. It forcibly supplies lubricating oil to the mechanical seal and continues to supply the oil to the upper seal faces even if lubricant falls below the rated volume.

Type of Lubricating Oil & Volume Turbine Oil (ISO VG32), 270ml

#### **Motor Protection Device**

A circle thermal protector built in the motor housing. Directly cuts the motor circuit if excessive heat builds up or an overcurrent condition occurs in the motor.

## Optional Accessory

Model

## KTV2-22

**KTV-series** 

2.2kW, 3-phase

## Type of Pump

Submersible drainage pump for construction and foundation works, floodwater drainage, etc.

# Die-casted Aluminium Alloy Body & Wear-resistant Synthetic Rubber

Provide a great advantage in terms of portability. The pump body is made of die-casted aluminium alloy. The sleeves that protect the pump casing, oil casing and water passages are made of synthetic rubber, thus eliminating worries about durability and wear.

## Type of Fluid

Stormwater, groundwater, wash water, and sand-carrying water

Temperature: 0 to 40°C

#### **Discharge Bore & Connection**

50mm, Hose Coupling

(80mm discharge bore available on special request)

## **Motor Output**

2.2kW

## **Power Supply**

Three-phase

#### Starting Method

Direct on Line

#### Motor

Continuous-duty rated, dry-type induction motor

Insulation Class: E

Degree of Protection: IP68

No. of Poles & Speed (Synchronous Speed)

2-pole, 3000/3600min<sup>-1</sup> (50/60Hz)

Power Supply Voltages & Rated Currents

50Hz 380V - 4.4A 400V - 4.3A 415V - 4.2A 60Hz 220V - 7.6A 380V - 4.3A 440V - 3.8A

#### **Power Cable**

Sheath: PVC

Standard Length: 8m 200 to 600V supply:

1 x 4 x 1.25mm<sup>2</sup>, O.D. 11.1mm

#### Dry Weight (excluding cable)

23kg

#### Impeller

Vortex impeller deigned for "high-gap structure", made of ductile cast iron

Solids Passage 50Hz –  $\phi$ 8.5mm 60Hz –  $\phi$ 8.5mm

#### **Protection Plate**

Made of 304 stainless steel, protect the oil casing made of aluminium alloy die casting from abrasive particles.

## **Cable Entry with Anti-Wicking Block**

Watertight cable entry with strain-relief device. The antiwicking block prevents water incursion due to capillary action should the power cable be damaged or the end submerged.

#### Bearing

Permanently lubricated, deep-groove, double-shielded C3 ball bearings

#### Shaft

403 stainless steel

#### Shaft Seal (Mechanical Seal)

Furnished with a double-face mechanical seal located in oil chamber. Both upper and lower seal faces always run in a clean environment.

Upper Seal Face: SiC + SiC Lower Seal Face: SiC + SiC

#### V-Ring

Used as a "Dust Seal," it protects the mechanical seal from abrasive particles.

#### OIL LIFTER

Equipped in oil chamber. It forcibly supplies lubricating oil to the mechanical seal and continues to supply the oil to the upper seal faces even if lubricant falls below the rated volume.

Type of Lubricating Oil & Volume Turbine Oil (ISO VG32), 270ml

#### **Motor Protection Device**

A circle thermal protector built in the motor housing. Directly cuts the motor circuit if excessive heat builds up or an overcurrent condition occurs in the motor.

## Optional Accessory

Model

## **KTV2-37H**

**KTV-series** 

3.7kW, 3-phase

## Type of Pump

Submersible drainage pump for construction and foundation works, floodwater drainage, etc.

# Die-casted Aluminium Alloy Body & Wear-resistant Synthetic Rubber

Provide a great advantage in terms of portability. The pump body is made of die-casted aluminium alloy. The sleeves that protect the pump casing, oil casing and water passages are made of synthetic rubber, thus eliminating worries about durability and wear.

## Type of Fluid

Stormwater, groundwater, wash water, and sand-carrying water

Temperature: 0 to 40°C

#### **Discharge Bore & Connection**

50mm, Hose Coupling

## **Motor Output**

3.7kW

## **Power Supply**

Three-phase

## **Starting Method**

Direct on Line

#### Motor

Continuous-duty rated, dry-type induction motor

Insulation Class: E

Degree of Protection: IP68

No. of Poles & Speed (Synchronous Speed)

2-pole, 3000/3600min<sup>-1</sup> (50/60Hz)

Power Supply Voltages & Rated Currents

50Hz 60Hz

380V - 8.6A 220V - 13.0A 400V - 7.4A 380V - 8.0A 415V - 7.4A 440V - 6.5A

## **Power Cable**

Sheath: Chloroprene rubber Standard Length: 8m 200 to 600V supply:

1 x 4 x 2.0mm<sup>2</sup>, O.D. 14.4mm

## Dry Weight (excluding cable)

36kg

#### Impeller

Vortex impeller deigned for "high-gap structure", made of ductile cast iron

Solids Passage 50Hz – ∮8.5mm

60Hz - ∮8.5mm

#### **Protection Plate**

Made of 304 stainless steel, protect the oil casing made of aluminium alloy die casting from abrasive particles.

## Cable Entry with Anti-Wicking Block

Watertight cable entry with strain-relief device. The antiwicking block prevents water incursion due to capillary action should the power cable be damaged or the end submerged.

#### Bearing

Permanently lubricated, deep-groove, double-shielded C3 ball bearings

#### Shaft

403 stainless steel

#### Shaft Seal (Mechanical Seal)

Furnished with a double-face mechanical seal located in oil chamber. Both upper and lower seal faces always run in a clean environment.

Upper Seal Face: SiC + SiC Lower Seal Face: SiC + SiC

#### V-Ring

Used as a "Dust Seal", it protects the mechanical seal from abrasive particles.

#### OIL LIFTER

Equipped in oil chamber. It forcibly supplies lubricating oil to the mechanical seal and continues to supply the oil to the upper seal faces even if lubricant falls below the rated volume.

Type of Lubricating Oil & Volume Turbine Oil (ISO VG32), 400ml

#### **Motor Protection Device**

A circle thermal protector built in the motor housing. Directly cuts the motor circuit if excessive heat builds up or an overcurrent condition occurs in the motor.

## Optional Accessory

Model

## KTV2-37

**KTV-series** 

3.7kW, 3-phase

## Type of Pump

Submersible drainage pump for construction and foundation works, floodwater drainage, etc.

# Die-casted Aluminium Alloy Body & Wear-resistant Synthetic Rubber

Provide a great advantage in terms of portability. The pump body is made of die-casted aluminium alloy. The sleeves that protect the pump casing, oil casing and water passages are made of synthetic rubber, thus eliminating worries about durability and wear.

## Type of Fluid

Stormwater, groundwater, wash water, and sand-carrying water

Temperature: 0 to 40°C

#### **Discharge Bore & Connection**

80mm, Hose Coupling

(100mm discharge bore available on special request)

#### **Motor Output**

3.7kW

## **Power Supply**

Three-phase

#### **Starting Method**

Direct on Line

#### Motor

Continuous-duty rated, dry-type induction motor

Insulation Class: E

Degree of Protection: IP68

No. of Poles & Speed (Synchronous Speed)

2-pole, 3000/3600min<sup>-1</sup> (50/60Hz)

Power Supply Voltages & Rated Currents

50Hz 60Hz

380V - 8.6A 220V - 13.0A 400V - 7.4A 380V - 8.0A 415V - 7.4A 440V - 6.5A

## **Power Cable**

Sheath: Chloroprene rubber Standard Length: 8m 200 to 600V supply:

1 x 4 x 2.0mm<sup>2</sup>, O.D. 14.4mm

## Dry Weight (excluding cable)

36kg

#### Impeller

Vortex impeller deigned for "high-gap structure", made of ductile cast iron

Solids Passage

50Hz − *∮*8.5mm

60Hz - ∮8.5mm

#### **Protection Plate**

Made of 304 stainless steel, protect the oil casing made of aluminium alloy die casting from abrasive particles.

## Cable Entry with Anti-Wicking Block

Watertight cable entry with strain-relief device. The antiwicking block prevents water incursion due to capillary action should the power cable be damaged or the end submerged.

#### Bearing

Permanently lubricated, deep-groove, double-shielded C3 ball bearings

#### Shaft

403 stainless steel

#### Shaft Seal (Mechanical Seal)

Furnished with a double-face mechanical seal located in oil chamber. Both upper and lower seal faces always run in a clean environment.

Upper Seal Face: SiC + SiC Lower Seal Face: SiC + SiC

#### V-Ring

Used as a "Dust Seal," it protects the mechanical seal from abrasive particles.

#### OIL LIFTER

Equipped in oil chamber. It forcibly supplies lubricating oil to the mechanical seal and continues to supply the oil to the upper seal faces even if lubricant falls below the rated volume.

Type of Lubricating Oil & Volume Turbine Oil (ISO VG32), 400ml

#### **Motor Protection Device**

A circle thermal protector built in the motor housing. Directly cuts the motor circuit if excessive heat builds up or an overcurrent condition occurs in the motor.

## Optional Accessory

Model

## KTV3-55

**KTV-series** 

5.5kW, 3-phase

## **Type of Pump**

Submersible drainage pump for construction and foundation works, floodwater drainage, etc.

# Die-casted Aluminium Alloy Body & Wear-resistant Synthetic Rubber

Provide a great advantage in terms of portability. The pump body is made of die-casted aluminium alloy. The sleeves that protect the pump casing, oil casing and water passages are made of synthetic rubber, thus eliminating worries about durability and wear.

## Type of Fluid

Stormwater, groundwater, wash water, and sand-carrying water

Temperature: 0 to 40°C

#### **Discharge Bore & Connection**

80mm, Hose Coupling

(100mm discharge bore available on special request)

#### **Motor Output**

5.5kW

## **Power Supply**

Three-phase

#### **Starting Method**

Direct on Line

#### Motor

Continuous-duty rated, dry-type induction motor

Insulation Class: E

Degree of Protection: IP68

No. of Poles & Speed (Synchronous Speed)

2-pole, 3000/3600min<sup>-1</sup> (50/60Hz)

Power Supply Voltages & Rated Currents

50Hz 60Hz

380V - 11.6A 220V - 19.5A 400V - 11.0A 380V - 11.7A 415V - 10.6A 440V - 10.0A

#### **Power Cable**

Sheath: Chloroprene rubber Standard Length: 8m 200 to 600V supply:

1 x 4 x 3.5mm<sup>2</sup>, O.D. 16.8mm

#### Dry Weight (excluding cable)

47kg

#### Impeller

Vortex impeller deigned for "high-gap structure", made of ductile cast iron

Solids Passage

50Hz − *∮*8.5mm

60Hz - ∮8.5mm

#### **Protection Plate**

Made of 304 stainless steel, protect the oil casing made of aluminium alloy die casting from abrasive particles.

## **Cable Entry with Anti-Wicking Block**

Watertight cable entry with strain-relief device. The antiwicking block prevents water incursion due to capillary action should the power cable be damaged or the end submerged.

#### Bearing

Permanently lubricated, deep-groove, double-shielded C3 ball bearings

#### Shaft

403 stainless steel

#### Shaft Seal (Mechanical Seal)

Furnished with a double-face mechanical seal located in oil chamber. Both upper and lower seal faces always run in a clean environment.

Upper Seal Face: SiC + SiC Lower Seal Face: SiC + SiC

#### V-Ring

Used as a "Dust Seal", it protects the mechanical seal from abrasive particles.

#### **OIL LIFTER**

Equipped in oil chamber. It forcibly supplies lubricating oil to the mechanical seal and continues to supply the oil to the upper seal faces even if lubricant falls below the rated volume.

Type of Lubricating Oil & Volume Turbine Oil (ISO VG32), 680ml

#### **Motor Protection Device**

A circle thermal protector built in the motor housing. Directly cuts the motor circuit if excessive heat builds up or an overcurrent condition occurs in the motor.

## Optional Accessory

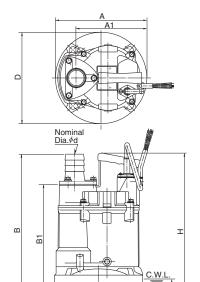
**DIMENSIONS** 

Model

# KTV2.75 to KTV3-55

**KTV-series** 

50 · 80mm



C. W. L.: Continuous Running Water Level

Unit: mm

Model	d	Α	A1	В	B1	D	Н	W1
KTV2.75	50	200	155	360	286	200	374	65
KTV2-15	50(80)	240	187	392	310	240	395	80
KTV2-22	50(80)	240	187	412	330	240	415	80
KTV2-37H	50	285	211	510	387	285	510	90
KTV2-37	80(100)	285	211	510	387	285	510	90
KTV3-55	80(100)	300	229	545	422	300	545	90